Insights

# Systematic Equity — Active

#### **June 2024**

## **Europe in the Spotlight**

#### **Toby Warburton**

Global Head of Portfolio Management, Systematic Equity — Active

At the start of June, the market spotlight turned to Europe facing European Union (EU) elections in June, UK elections in July, and the summer Olympics in France. A rate cut early in the month from the European Central Bank (ECB) highlighted the potential for divergence from the US and increased hopes for a sentiment change for European stock markets relative to those across the pond.

### Follow the Earnings, Not the Economy

Elections, and election shocks may capture a lot of the headlines as we start the summer in the Northern Hemisphere, but our experience teaches us that these one-off events are hard to call, and the market's reaction to them even harder to predict. We look for tangible evidence at the stock level to inform our investment decisions, and that starts with the economic backdrop.

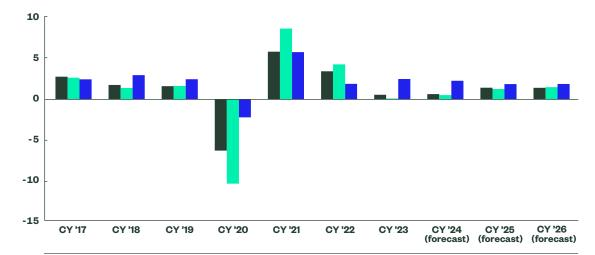
Economic forecasters are expecting European growth to continue to underperform the US, extending a trend that established prior to the COVID dislocations. Exceptional growth from the US has become an established narrative, certainly compared to other developed markets. While this narrative has undoubtedly weighed on European stock markets, we also caution that the tie between economic growth and company earnings growth is loose over anything other than very long horizons, particularly for large multi-national corporations.

Figure 1

European GDP

Growth Lags the US

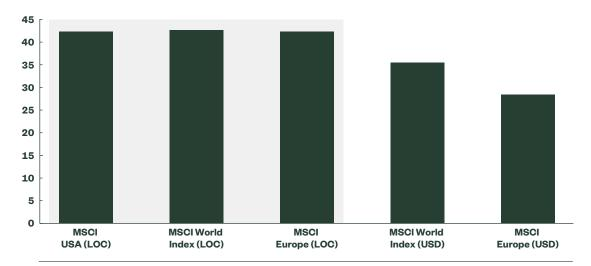
EurozoneUnited KingdomUnited States



Source: State Street Global Advisors, MSCI, FactSet, as of May 31, 2024.

It may, however, still be surprising that in the post-COVID period since the end of 2020 European equity markets have performed broadly in-line with the US and rest of the developed world in local currency total returns. Strength in the US dollar, however, has led to relative underperformance for Europe when measured in a common currency.

Figure 2
Index Total
Returns Since
December 30, 2020



Source: State Street Global Advisors, MSCI, FactSet, as of May 31, 2024.

At an aggregate level earnings expectations for Europe have also kept pace with the developed world, but slightly lagging the US since COVID. There are signs, however, that earnings growth in Europe may have recently stagnated, or even slipped, while the US powers ahead turbo-charged by technology-related names and artificial intelligence hype. A significant lack of high-earning technology stocks compared to the US has held back the European market with only 8% by market capitalization in the Information Technology sector versus 30% in the US, for example.

Earnings growth in Europe has, however, been driven to a greater extent by Energy and Financial names where sector weights are higher than in the US. Within our investment processes we rely more heavily on stock selection than on large bets on country or sectors. Within Europe, though, our most preferred sectors are the Energy and Financial stocks where we find significant value and higher quality names on average than elsewhere in the world.

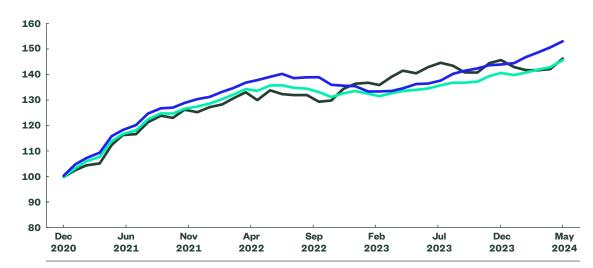
Despite almost matching the returns and earnings growth, European shares still trade at a significant discount to the rest of the developed world, trading at just 14 times next-twelve-months forecast earnings compared to 15x in the Pacific region and 21x in the US.

Figure 3

Evolution of
Aggregate Next12-Months Average
(NTMA) Earnings
Expectations

MSCI EuropeMSCI World Index

MSCIUSA



Source: State Street Global Advisors, MSCI, FactSet, as of May 31, 2024.

#### **Short Interest**

On these measures, it seems that market sentiment, rather than fundamentals in terms of earnings, seems to be holding Europe back from closing the valuation gap with the US. Market participants demonstrate a more bearish view on Europe as measured by the average level of short interest for European stocks relative to North American names. Short interest in North America has stayed stubbornly low and is currently significantly below the average level of the last 10 years. In Europe, a recent spike has brought bearish bets back up to their longer-term averages.

While we believe there is information in short interest at individual stock levels, this is not necessarily a warning sign for the overall market. Rather, this trend demonstrates that investors still prefer North America on the short as well as the long side.

Figure 4

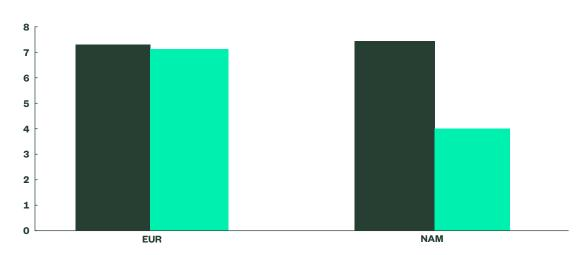
Current and

10-Year Average

Short Interest

10-Year Average

Current



Source: State Street Global Advisors, FactSet, FIS, as of May 31, 2024.

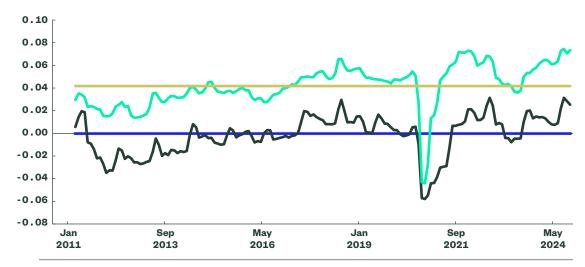
#### **CEO Confidence**

Within our investment process we monitor the language and tone of company management in conference calls. This information can give insights into a CEO's confidence and expectations for the company's outlook. European managers, on average, tend to be significantly less upbeat in their language than their North American peers. However, a comparison between historical corporate management messaging in both regions suggests the findings are at the high end of effusiveness since the time that our data gathering began.

This data shows few signs of concern amongst company management about the twin headwinds of higher interest rates and slower economic growth hurting prospects at the current time in either region.

Figure 5
Net Tone of CEOs in
Earnings Conference
Calls in Europe and
North America





Source: State Street Global Advisors, as of May 31, 2024.

#### **The Bottom Line**

Sentiment, rather than just fundamentals, seems to have weighed on European equity markets recently, driven by exceptional growth in the US economy compared to the rather anaemic profile in Europe. While European stock markets have performed in line with the rest of the world in local currency terms in the period since COVID, they have lagged more recently. The strength of the US dollar has also reduced returns in Europe for unhedged US-based investors.

We are keeping a close eye on earnings. We continue to also closely monitor where there are signs that Europe may be starting to lose some ground to the rest of the World. The interplay between slowing inflation, slowing growth, and corporate earnings is also likely to create uncertainty as investors watch how the data plays out. This uncertainty may lead investors towards higher quality (safer) corners of the market where the US holds an upper hand.

Overall, however, we believe these headwinds are at least partially compensated for by the significant valuation discount for Europe. With the ECB now on an easing path ahead of the Federal Reserve (Fed) and many other developed countries, an engineered soft landing later in the year could see Europe close the valuation gap with other developed markets and the US, in particular.

## About State Street Global Advisors

Our clients are the world's governments, institutions and financial advisors. To help them achieve their financial goals we live our guiding principles each and every day:

- Start with rigor
- · Build from breadth
- · Invest as stewards
- · Invent the future

For four decades, these principles have helped us be the quiet power in a tumultuous investing world and help millions of people secure their financial futures. This takes each of our employees in 28 offices around the world, and a firm-wide conviction that we can always do it better. As a result, we are the world's fourth-largest asset manager\* with US \$4.34 trillion† under our care.

#### ssga.com

Marketing communication

### State Street Global Advisors Worldwide Entities

For use in EMEA: The information contained in this communication is not a research recommendation or 'investment research' and is classified as a 'Marketing Communication' in accordance with the Markets in Financial Instruments Directive (2014/65/EU) or applicable Swiss regulation. This means that this marketing communication (a) has not been prepared in accordance with legal requirements designed to promote the independence of investment research (b) is not subject to any prohibition on dealing ahead of the dissemination of investment research.

This communication is directed at professional clients (this includes eligible counterparties as defined by the appropriate EU regulator) who are deemed both knowledgeable and experienced in matters relating to investments. The products and services to which this communication relates are only available to such persons, and persons of any other description (including retail clients) should not rely on this communication.

#### Important Risk Information

The information provided does not constitute investment advice and it should not be relied on as such. It should not be considered solicitation to buy or an offer to sell a security. It does not take into account any investor's particular investment objectives, strategies, tax status or investment horizon. You should consult your tax and financial advisor.

All information is from State Street Global Advisors unless otherwise noted and has been obtained from sources believed to be reliable, but its accuracy is not guaranteed. There is no representation or warranty as to the current accuracy, reliability or completeness of, nor liability for, decisions based on such information and it should not be relied on as such.

This document may contain certain statements deemed to be forward-looking statements. All statements, other than historical facts, contained within this document that address activities, events or developments that SSGA expects, believes or anticipates will or may occur in the future are forward-looking statements. These statements are based on certain assumptions and analyses made by SSGA in light of its experience and perception of historical trends, current conditions, expected future developments and other

factors it believes are appropriate in the circumstances, many of which are detailed herein. Such statements are subject to a number of assumptions, risks, uncertainties, many of which are beyond SSGA's control. Please note that any such statements are not guarantees of any future performance and that actual results or developments may differ materially from those projected in the forward-looking statements.

Investing involves risk including the risk of loss of principal.

The whole or any part of this work may not be reproduced, copied or transmitted or any of its contents disclosed to third parties without SSGA's express written consent.

The views expressed are the views of Systematic Equity — Active through June 17, 2024, and are subject to change based on market and other conditions.

Quantitative investing assumes that future performance of a security relative to other securities may be predicted based on historical economic and financial factors, however, any errors in a model used might not be detected until the fund has sustained a loss or reduced performance related to such errors.

Investing in foreign domiciled securities may involve risk of capital loss from unfavorable fluctuation in currency values, withholding taxes, from differences in generally accepted accounting principles or from economic or political instability in other nations.

Past performance is not a reliable indicator of future performance.

Index returns reflect capital gains and losses, income, and the reinvestment of dividends. Index returns are unmanaged and do not reflect the deduction of any fees or expenses.

Equity securities may fluctuate in value and can decline significantly in response to the activities of individual companies and general market and economic conditions.

© 2024 State Street Corporation.
All Rights Reserved.
ID2212293-580625012.1.GBL.RTL 0624
Date: 30/06/2025

<sup>\*</sup> Pensions & Investments Research Center, as of December 31, 2022.

<sup>&</sup>lt;sup>†</sup> This figure is presented as of March 31, 2024 and includes ETF AUM of \$1,360.89 billion USD of which approximately \$65.87 billion USD is in gold assets with respect to SPDR products for which State Street Global Advisors Funds Distributors, LLC (SSGA FD) acts solely as the marketing agent. SSGA FD and State Street Global Advisors are affiliated. Please note all AUM is unaudited.